PO Box 3232, Doha, State of Qatar Tel: +974 4449 5522 Fax: +974 444 19578 البنك التجاري للخدوات المالية (ذ.م.م.) ص.ب ۳۲۳۲، الدوحة، قطر هاتف: ۹۵۲۲ وEEE ۲۹۷۲ فاکس: ۱۹۵۷۸ وEEE



June 05, 2024

## **GLOBAL MARKETS**

	Clasina	Chang	ge	Perform	ance
Indices	Closing Level	Value	%	MTD (%)	YTD (%)
Global					
S&P 500	5,291.3	7.9	0.2	0.3	10.9
Dow Jones Ind. Average	38,711.3	140.3	0.4	0.1	2.7
Nasdaq 100	18,654.8	53.9	0.3	0.6	10.9
FTSE 100	8,232.0	(30.7)	(0.4)	(0.5)	6.5
DAX 30	18,405.6	(202.5)	(1.1)	(0.5)	9.9
CAC 40	7,937.9	(60.1)	(0.8)	(0.7)	5.2
BIST 100	10,364.6	(192.2)	(1.8)	(0.3)	38.7
Nikkei	38,837.5	(85.6)	(0.2)	0.9	16.1
Hang Seng	18,444.1	41.1	0.2	2.0	8.2
Shanghai Composite	3,091.2	12.7	0.4	0.1	3.9
BSE Sensex	72,079.1	(4,389.7)	(5.7)	(2.5)	(0.2)
GCC					
QE Index	9,463.9	55.4	0.6	1.6	(12.6)
Saudi Arabia (TASI)	11,612.0	(196.2)	(1.7)	0.9	(3.0)
UAE (ADX)	8,918.5	0.9	0.0	0.6	(6.9)
UAE (DFM)	3,986.0	(7.1)	(0.2)	0.2	(1.8)
Kuwait (KSE)	7,039.2	13.6	0.2	(0.2)	3.3
Oman (MSM)	4,783.2	(38.2)	(0.8)	(1.3)	6.0
Bahrain (BAX)	2,041.5	4.3	0.2	0.1	3.6
MSCI GCC	991.8	(9.5)	(0.9)	1.1	(7.0)
Dow Jones Islamic	6,622.0	0.9	0.0	0.5	9.1
Commodity					
Brent	77.5	(8.0)	(1.1)	(4.4)	0.6
WTI	73.3	(1.0)	(1.3)	(4.9)	2.0
Natural Gas	2.6	(0.2)	(6.2)	(0.0)	11.1
Gold Spot	2,347.4	(21.9)	(0.9)	0.1	13.3
Copper	4.5	(0.1)	(2.8)	(1.4)	16.6

Source: S&P Capital IQ

## **GCC MARKET OVERVIEW**

GCC Fundamentals	P/E (x)	P/B (x)	Dividend Yield (%)	EV / EBITDA (x)
Qatar All Share	10.8	1.3	4.82%	11.0
DSM 20	10.7	1.3	5.07%	10.4
Saudi Arabia (TASI)	20.3	4.6	5.67%	14.0
UAE (ADX)	18.1	2.6	2.20%	15.4
UAE (DFM)	10.6	3.0	6.26%	10.4
Kuwait (KSE)	16.7	1.9	4.44%	23.0
Oman (MSM)	9.7	0.9	5.25%	4.1
Bahrain (BAX)	10.5	2.2	2.69%	12.9

Source: Refinitiv Eikon, Bloomberg

# **TOP GAINERS & LOSERS**

CCC Trading Activity	Close	1D C	nange	Perfor	mance	Val ((000)	P/E
GCC Trading Activity	Price	Value	%	1Y (%)	1M (%)	- Vol. ('000)	TTM
Top Gainers							
Qatar Navigation	10.7	0.3	3.3%	-13.0%	-2.7%	345	12
Qatar Fuel Company ("WOQOD")	14.9	0.4	2.8%	2.9%	2.9%	1,398	15
Qatari German Company for Medical Devices	1.8	0.0	2.4%	-8.9%	2.8%	15,822	148
Qatar Gas Transport Company Limited (Nakilat) (QPSC)	4.3	0.1	2.2%	-32.2%	-4.9%	2,520	15
Al Meera Consumer Goods Company	13.2	0.2	1.8%	-36.9%	9.6%	270	15
Top Losers							
Gulf Warehousing Company	3.3	(0.1)	-1.8%	62.7%	9.9%	379	10
MEEZA QSTP LLC (Public)	3.5	(0.0)	-1.2%	-8.5%	1.1%	380	38
Qatar Industrial Manufacturing Company	2.5	(0.0)	-0.9%	-1.3%	-1.9%	1,608	8
INMA Holding Company	4.3	(0.0)	-0.9%	-12.4%	-7.7%	377	19
Dukhan Bank	3.6	(0.0)	-0.9%	15.3%	1.2%	28,304	15

Source: S&P Capital IQ

#### MARKET COMMENTARY

#### Global

Global Stock markets retreated Tuesday on signs of weakness in the US economy, even as the data boosted hopes for an interest rate cut. US stocks indexes gained slightly with S&P 500 closing at 5,291.3, Dow jones Industrial Average closed after gaining 140.3 points at 38,711.3, while Nasdaq 100 closed at 18,654.8 post gaining 0.3%. European stock indices closed lower on Tuesday, primarily due to a decline in resource stocks influenced by falling commodity prices. Investors were also evaluating the potential for US interest rate cuts amid weakening manufacturing activity. Mumbai's stock market tumbled as it appeared that India's Prime Minister Narendra Modi would not secure as significant an election victory as previously anticipated. Oil prices dropped over \$1 on Tuesday, continuing their decline from a four-month low in the previous session. This was driven by investor concerns over a potential increase in supply later in the year amidst indications of weakening demand in the US, with US WTI crude settling at USD 73.3 a barrel and Brent crude at USD 77.5 per barrel. Gold lost 1% to close at 2,347.4.

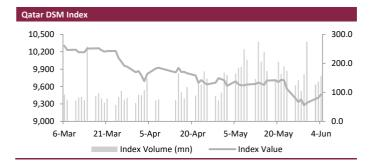
#### GCC

Gulf stock markets showed mixed performance on Tuesday as oil prices fell. Meanwhile, additional signs of a significant slowdown in U.S. manufacturing activity increased hopes for interest rate cuts by the Federal Reserve later this year. Saudi Arabia's benchmark index lost 1.7%. Abu Dhabi and Dubai's indexes closed flat. Kuwait's index gained 0.2%, closed at 7,039.2, while Oman's index lost 0.8%, closing at 4,783.2 and Bahrain closed at 2,041.5 after gaining 0.2%.

#### Qatar

The Qatari benchmark index was up for a fourth consecutive session to end 0.6% higher, supported by a 3.3% gain in Qatar Navigation and a 2.2% increase in Qatar Gas Transport. The banks and financial services sector index gained 0.2%, consumer goods and services gained 1.8%, industrials gained 0.2%, insurance gained 0.4%, real estate closed gaining 1.0%, telecom gained 0.1% and transportation gained 2.5%.

The top performer includes Qatar Navigation and Qatar Fuel Company while Gulf Warehousing Company and MEEZA QSTP LLC were among the top losers. Trading saw a volume of 156.5 mn shares exchanged in 18,338 transactions, totalling QAR 488.9 mn in value with market cap of QAR 548.6 bn.



Source: Investing.com

QE Sector Indices	Closing Level	1D Change (%)
Banks & Financial Services	3,898.5	0.19%
Consumer Goods & Services	7,389.2	1.79%
Industrials	3,911.5	0.20%
Insurance	2,249.7	0.34%
Real Estate	1,599.5	1.05%
Telecoms	1,520.4	0.13%
Transportation	5,135.1	2.47%

Source: Qatar Stock Exchange

Qatar Trading Summary	Buy (%)	Sell (%)
Qatari Individuals	22.8	24.6
Qatari Institutions	53.1	38.5
Qatari - Total	75.9	63.1
Foreign Individuals	10.6	11.2
Foreign Institutions	13.5	25.7
Foreign - Total	24.1	36.9

Source: Qatar Stock Exchange

Tel: +974 4449 5522 Fax: +974 444 19578 البنك التجاري للخدمات المالية (ذ.م.م.) ص.ب ۳۲۲۲، الدوحة، قطر هاتف: ۹۵۲۲ وEEE به ۹۷۲۲ فاکس: ۹۷۲ و ۹۷۲ و ۹۷۲۲



June 05, 2024

#### **KEY NEWS OF QATAR**

# Supported by Microsoft: Qatar seeks to lead global AI race, says MCIT official

Qatar is striving to lead in the global AI race through partnerships with tech giants like Microsoft, as stated by Sami Mohamed al-Shammari during Microsoft's 'Lead the Era of AI' event. Since 2016, this collaboration has driven digital transformation in government services, enhanced cybersecurity, and trained over 1,393 professionals. Key achievements include 143 government entities using Azure cloud services and significant cost savings. The event celebrated these advancements and featured the 'AI Innovation Awards,' recognizing institutions like Qatar Airways and Ashghal for their excellence in AI-driven digital transformation, aligning with Qatar's National Vision 2030. Read More

#### Qatar's non-energy private sector signals strongest improvement since September 2023

Doha's non-energy private sector saw significant growth in May, with the highest increases in output and new orders since Q3 2023, as per the Qatar Financial Centre's PMI survey by S&P Global. Companies expanded employment and showed improved 12-month outlooks. Inflation remained low, with stable input prices and modest output charge increases. All sectors, especially wholesale, retail, and services, showed quicker expansions. The PMI rose to 53.6 in May from 52 in April, indicating strong business conditions. Increased demand led to faster business activity growth, while employment and input demand also rose. Financial services experienced notable growth in activity and new contracts, with employment growth continuing for the 14th month. Read More

#### > Sheikh Khalifa named 1st vice-president of Arab-German Chamber

Sheikh Khalifa bin Jassim al-Thani, chairman of Qatar Chamber, was appointed first vice-president of the Arab-German Chamber of Commerce and Industry (Ghorfa) during a General Assembly meeting in Berlin. He led a Qatar Chamber delegation to the '27th Arab-German Economic Forum,' focusing on enhancing Arab-German trade, which grew 20% to EUR 62 bn in 2023. Sheikh Khalifa emphasized Qatar-Germany trade relations, with a 4.4% increase in trade to QAR 7.1 bn in 2023. The forum featured discussions on smart cities, Al, sustainable tourism, and resilient supply chains, promoting new business opportunities and partnerships. Read More

## **KEY NEWS OF SAUDI ARABIA**

## > Saudi Arabia's non-oil private sector growth steady with PMI at 56.4

Saudi Arabia's non-oil private sector growth remained steady in May with a PMI of 56.4, down slightly from 57 in April, indicating robust output growth. Business activity rose significantly, driven by increasing demand and new orders, which necessitated higher employment. However, this demand surge also caused price pressures on inputs and staff costs. Inventory growth was strong, and companies adjusted purchasing behaviors to align with sales strategies. The construction sector saw the sharpest expansion. Kuwait's PMI climbed to 52.4, reflecting strong output growth and new business. Egypt's PMI rose to a 33-month high of 49.6, showing a slower decline in business activity and increased new export orders. Qatar's PMI improved to 53.6, indicating significant momentum in the non-energy private sector with notable increases in output and new orders. Read More

#### PIF-owned Riyadh Air signs global partnerships with Singapore Airlines and Air China

Saudi Arabia's newest airline, Riyadh Air, has signed strategic partnership agreements with Singapore Airlines and Air China to expand its global network. These partnerships focus on interline connectivity, codeshare arrangements, frequent flyer programs, cargo services, customer experience, and digital innovation. The memorandums of understanding were signed at the 80th International Air Transport Association Annual General Meeting in Dubai. Riyadh Air, set to launch in 2025, aims to connect passengers to 100 destinations globally by 2030, supporting Saudi Arabia's Vision 2030 goals of economic diversification and job creation. The partnerships will enhance travel options, with Singapore Airlines boosting connectivity to Southeast Asia, Australia, and New Zealand, and Air China facilitating seamless travel between China and the Middle East. Riyadh Air plans to unveil its cabin crew uniform at Paris Fashion Week in June. Read More

#### **KEY NEWS OF UAE**

## Dubai first globally in FDI inflows into cultural, creative industries: FT

H.H. Sheikha Latifa bint Mohammed bin Rashid Al Maktoum, Chairperson of Dubai Culture and Arts Authority, highlighted Dubai's top global ranking in attracting Foreign Direct Investment (FDI) to cultural and creative industries (CCI) in 2023. With 898 announced FDI projects and a total inflow of AED 11.8 bn, Dubai's success reflects its advanced frameworks and visionary leadership, making it a prime destination for global businesses. Top source countries included the US, UK, and India, with Greenfield FDI projects leading the investment landscape. Read More

#### UAE, Malaysia seek deeper trade, investment ties, as trade hits USD 4.7 bn in 2023

Prime Minister Anwar Ibrahim of Malaysia hosted Dr. Thani bin Ahmed Al Zeyoudi, UAE's Minister of State for Foreign Trade, to bolster trade and investment relations. Discussions with Malaysia's Minister of Investment, Trade, and Industry centered on tech, manufacturing, and services sectors, along with progress on a Comprehensive Economic Partnership Agreement. Bilateral non-oil trade in 2023 reached USD 4.7 bn, signaling growing ties. Al Zeyoudi emphasized the UAE's value as a trade partner and highlighted potential in sectors like energy, logistics, and the Halal economy. The UAE's engagement with ASEAN, including CEPA agreements with Indonesia and Cambodia, reflects a broader strategy to enhance regional trade ties. Read More

# OTHER REGIONAL AND GLOBAL NEWS

# Oil falls more than USD 1 on worries of supply rising later in 2024

Oil prices dropped over USD 1 on Tuesday, extending losses from a fourmonth low due to concerns about rising supply and weakening US demand. Brent crude futures fell to USD 77.22 a barrel, while US West Texas Intermediate crude futures eased to USD 72.99 a barrel. OPEC+ extended oil output cuts into 2025 but allowed gradual unwinding of voluntary cuts from October. Weak US manufacturing and construction data contributed to demand worries, pushing prices lower. Gasoline prices in the US also declined, with focus on upcoming inventory and demand data. Read More

# Gold falls 1% as dollar bounces back; focus shifts to US jobs data

Gold prices dropped 1% on Tuesday as the dollar strengthened, with investors awaiting US jobs data that could impact the Federal Reserve's interest rate decisions. Spot gold traded at USD 2,328.14 per ounce, reversing gains from the previous session despite weaker US manufacturing data. The dollar's rebound made gold more expensive for foreign buyers. However, uncertainties in geopolitics and global economic growth, coupled with strong government purchases, may push gold prices back to recent highs. Other precious metals like silver, platinum, and palladium also saw declines. Read

# ▶ Ukraine's May food exports fall 11% m/m, association says

In May, Ukraine's agricultural exports declined by 11% to approximately 7.4 million metric tons compared to April, as reported by the Ukrainian farm business association UCAB. This decrease was attributed to some farmers holding onto commodities for better prices and a reduction in stocks. Grain exports specifically dropped by 12%, while shipments of vegetable oils increased by 15%. Overall, agricultural exports for May included various grains, oilseeds, vegetable oils, meals, and other goods. Read More

## ▶ Election anxiety in India, South Africa weigh on EM equities, FX

On Tuesday, emerging market stocks experienced their sharpest decline in seven weeks, driven by Indian shares falling amid election result uncertainties. The MSCI EM equities index dropped 1.6%, set for its largest percentage drop since April. Indian stock indexes slid over 5% each as Prime Minister Narendra Modi's alliance appeared to win fewer seats than expected. This led to market nervousness, with the rupee weakening and bond yields rising. Additionally, political uncertainty in South Africa weighed on the rand, which fell over 1% after economic contraction data and election outcomes. The dollar strengthened, impacting EM currencies broadly. Amidst these events, Zambia's international bondholders voted on debt restructuring under the G20-led 'Common Framework.' Read More

PO Box 3232, Doha, State of Qatar Tel: +974 4449 5522 Fax: +974 444 19578 البنك التجارى للخدمات المالية (ذ.م.م.) ص.ب ٣٢٣٢، الدوحة، قطر هاتف: 7700 و333 3VP+ فاكس: ١٩٥٧٨ ع٤٤٤ ع٩٧+



June 05, 2024

#### **FX RATES**

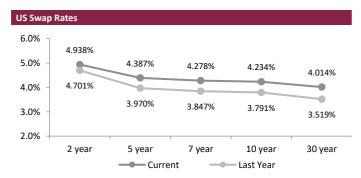
Currencies	Value	Currencies	Value
EUR/USD	1.09	USD/QAR	3.64
USD/JPY	154.84	EUR/QAR	3.96
GBP/USD	1.28	JPY/QAR	0.02
USD/CHF	0.89	GBP/QAR	4.65
USD/CAD	1.37	CHF/QAR	4.09
AUD/USD	0.66	CAD/QAR	2.66
NZD/USD	0.62	AUD/QAR	2.42
USD/INR	83.54	INR/QAR	0.04
USD/TRY	32.54	TRY/QAR	0.11
USD/ZAR	18.68	ZAR/QAR	0.19
USD/BRL	5.27	BRL/QAR	0.69

Source: S & P Capital IQ

# **INTERBANK OFFERING & US SWAP RATES**

Duration	Overnight	1 Week	1 Month	3 Month	1 Year
LIBOR	5.06	0.08	5.44	5.61	6.04
EURIBOR	3.91	3.88	3.76	3.79	3.72
QIBOR	5.80	5.85	5.90	6.00	6.25
SAIBOR	5.74	5.82	5.83	6.24	5.89
EIBOR	5.13	5.21	5.27	5.36	5.44
BMIBOR	6.05	6.30	6.61	6.34	6.39
KIBOR	2.38	3.75	4.06	4.25	4.69

Source: Refinitiv Eikon, Qatar Stock Exchange



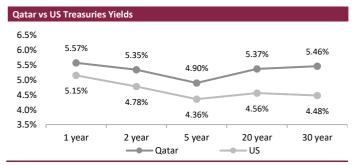
Source: Investing.com

# **GCC COMPANY RESULTS**

On Tuesday, the dollar rebounded after hitting multi-month lows against the euro, sterling, and Swiss franc, following concerns about a softening US economy that could prompt earlier interest rate cuts by the Federal Reserve. Meanwhile, the yen strengthened for a second consecutive day, driven by Bank of Japan officials' caution about currency fluctuations and speculation about reducing bond purchases. The euro dipped to \$1.0863 after reaching \$1.0916 earlier, while the dollar index rose to 104.32. Market focus was on the US JOLTS job openings data and Japan's BOJ policy meeting discussions. Sterling also reached mid-March highs before retreating. Elsewhere, emerging market currencies saw volatility, with the Mexican peso falling due to political developments, while commodity-driven currencies like the Australian dollar and Norwegian crown weakened amid oil price concerns and signs of weaker US demand.

# **SOVEREIGN YIELD CURVES**

**FX Commentary** 



Source: Investing.com

5 Years CDS	Spreads	3M Change
US	41.6	4.3
UK	23.3	(5.2)
Germany	8.4	(3.6)
France	23.6	(0.4)
Italy	61.9	(7.1)
Greece	62.7	3.8
Japan	22.1	2.4

J Teal CD3	Spreads	Change
Turkey	263.0	(44.4)
Egypt	558.9	(5.1)
Abu Dhabi	37.4	1.1
Bahrain	173.3	(23.3)
Dubai	60.0	(0.1)
Qatar	37.4	0.6
Saudi Arabia	50.5	(0.4)

зм

Source: S&P Capital IQ

Company Name	Ticker	Revenues (Mn)	YoY (%)	Net Profit (Mn)	YoY (%)

Note: No Results were published on 4th June 2024.

البنك التجاري للخدمات المالية (ذ.م.م.) ص.ب ٣٢٣٢، الدوحة، قطر هاتف: ٩٧٢ و٤٤٤ ع٩٧٠ فاكس: ١٩٥٧ و٤٤٤ ٩٧٤



June 05, 2024

## **QSE MAIN FINANCIAL INDICATORS**

Company	Dividend Yield (%)	P/B.V Ratio (x)	P/E Ratio (x)	EPS (QR)	Book Value/Share (QR)	Stock Price (QR)	Company
QNB	4.78	1.49	7.96	1.71	9.15	13.60	QNB
Qatar Islamic Bank	4.14	1.68	9.50	1.84	10.43	17.50	المصرف
Comm. Bank of Qatar	6.38	0.63	5.27	0.74	6.25	3.92	التجاري
Doha Bank	5.43	0.41	5.41	0.26	3.38	1.38	بنك الدوحة
Ahli Bank	6.75	1.41	11.11	0.33	2.63	3.70	الاهلي
Intl. Islamic Bank	4.47	2.16	12.86	0.78	4.67	10.06	الدولي
Rayan	4.29	0.94	14.71	0.16	2.48	2.33	- الريان
Lesha Bank (QFC)	0.00	1.19	14.72	0.09	1.12	1.33	QFC بنك لشا
Dukhan Bank	4.47	1.50	14.29	0.25	2.38	3.58	بنك دخان
National Leasing	4.21	0.56	21.96	0.03	1.26	0.71	الاجارة
Dlala	0.00	1.31	nm	nm	0.96	1.25	دلالة
Qatar Oman	0.00	1.16	nm	nm	0.70	0.81	قطروعمان
Inma	1.16	1.54	19.28	0.22	2.81	4.31	إنماء
Banks & Financial Services	4.74	1.30	8.83	0.73	4.98		البنوك والخدمات المالية
Zad Holding Company	5.16	2.57	18.32	0.69	4.91	12.60	زاد
Qatar German Co. Med	0.00	5.66	Н	0.01	0.31	1.78	الطبية
Baladna	5.35	1.09	17.90	0.01	1.20	1.30	بلدنا
Salam International	4.59	0.51	15.62	0.07	1.28	0.65	بنده السلام
Medicare							
	5.05	1.19	18.39	0.24	3.66	4.36	الرعاية
Cinema	2.41	1.46	38.60	0.08	2.00	2.91	السينما
Qatar Fuel	6.04	1.74	14.75	1.01	8.58	14.90	قطر للوقود
Widam	0.00	2.83	nm	nm	0.89	2.51	ودام
Mannai Corp.	6.22	1.80	9.88	0.41	2.23	4.02	مجمع المناعي
Al Meera	6.44	1.63	14.41	0.92	8.11	13.20	الميرة
Mekdam	0.00	23.88	13.31	0.27	0.15	3.58	مقدام
MEEZA QSTP	2.28	3.17	37.87	0.09	1.11	3.51	ميزة
Faleh	0.00	na	na	0.00	0.00	0.69	الفالح
Consumer Goods & Services	5.31	1.69	16.20	0.29	2.77		الخدمات والسلع الاستهلاكية
QAMCO	5.09	1.19	17.48	0.08	1.16	1.38	قامكو
Ind. Manf. Co.	5.19	0.65	7.87	0.32	3.85	2.51	التحويلية
National Cement Co.	8.54	0.79	11.93	0.29	4.47	3.51	الاسمنت
Industries Qatar	6.69	1.93	14.59	0.80	6.04	11.66	صناعات قطر
The Investors	9.93	0.64	10.70	0.14	2.37	1.51	المستثمرين
Electricity & Water	5.75	1.15	11.20	1.34	13.06	14.96	كهرباء وماء
Aamal	0.00	0.60	12.89	0.06	1.27	0.77	أعمال
Gulf International	4.85	1.54	12.41	0.25	2.00	3.09	الخليج الدولية
Mesaieed	5.12	1.30	20.94	0.08	1.29	1.68	مسيعيد
Estithmar Holding	0.00	1.34	18.41	0.11	1.45	1.94	استثمار القابضة
Industrials	5.68	1.41	14.61	0.24	2.50		الصناعات
Qatar Insurance	4.85	1.13	nm	nm	1.83	2.06	قطر
Doha Insurance Group	7.16	1.05	11.33	0.22	2.33	2.45	مجموعة الدوحة للتامين
QLM	6.48	1.12	8.37	0.23	1.73	1.93	كيو إل إم
General Insurance	0.00	0.26	nm	nm	3.75	0.98	عيو <sub>إ</sub> ن <sub>إ</sub> م العامة
Alkhaleej Takaful	5.16	1.01	11.75	0.20	2.31	2.33	العامه الخليج التكافلي
Islamic Insurance	5.97	2.52	10.94	0.20	3.32	8.37	الحنيج التعاقبي الاسلامية
Beema	4.80	1.54	12.69	0.30	2.44	3.75	بيمه
Insurance	4.96	0.96	nm	nm	2.25	4.46	التأمين
United Dev. Company	4.74	0.37	11.02	0.11	3.16	1.16	المتحدة للتنمية
Barwa	6.25	0.53	9.82	0.29	5.49	2.88	بروة
Ezdan Holding	0.00	0.63	Н	0.00	1.27	0.79	إزدان القابضة
Mazaya	3.87	0.63	17.05	0.04	1.03	0.65	مزایا
Real Estate	2.49	0.55	22.52	0.05	1.92		العقارات
Ooredoo	5.79	1.20	13.16	0.72	7.93	9.50	Ooredoo
Vodafone Qatar	6.52	1.55	13.75	0.12	1.09	1.69	فودافون قطر
Telecoms	5.93	1.25	13.27	0.38	4.04		الاتصالات
Qatar Navigation	3.49	0.74	12.04	0.89	14.44	10.74	الملاحة
Gulf warehousing Co	3.32	0.82	8.48	0.39	4.04	3.32	مخازن
Nakilat	3.29	1.97	16.09	0.26	2.15	4.25	ناقلات
Transportation	3.36	1.23	13.93	0.37	4.23		النقل
	4.85	1.21	11.76	0.33	3.22		

Source: Qatar Stock Exchange; "nm" stands for Minus ratio due to company losses according to the latest financial data and "H" stands for The P/E ratio is one hundred times and more.

# **DISCLAIMER**

It is understood that any opinions expressed by Commercial Bank Financial Services or its affiliates as to the commentary, market information, and future direction of prices of specific securities reflect the views of the individual analyst who issued them and do not necessarily represent the views of Commercial Bank Financial Services or its affiliates in any way. In no event shall CBFS or its affiliates have any liability for any direct or indirect losses incurred in connection with any decision made, action or inaction taken by any party in reliance upon the information provided in this material or for any delays, inaccuracies, errors in, or omissions of the said information.



Contact: Commercial Bank Financial Services Dealing Room +974 - 44495050 www.cbinvest.qa